

Product Description

LF-GIF030YAII is a 30W EU-Standard panel light LED driver. Its input voltage ranges from 220 to 240Vac and output current from 550 to 800mA. It has features of flicker-free effect and external installation. It is suitable for Class II light fixtures.

Features

- Suitable for Class II light fixtures
- AC220-240Vac; flicker-free effect
- High cost performance; high efficiency; low THD
- 5-year warranty (please refer to the warranty condition.)






Applications

- Commercial lighting
- Indoor office lighting
- Decorative lighting
- Residential lighting

Product Naming





Electrical Characteristics

Model		LF-GIF030YAII					
	Output Voltage	33-40Vdc					
Output	Output Current	550mA	600mA	650mA	700mA	750mA	800mA
	Flicker	0.5%					
	(Modulation Depth)	<0.5%					
	Current Tolerance	±5%					
	Temperature Drift	±10%					
	Start-up Time	<0.5S@230Vac					
	Input Voltage	220-240Vac (voltage limit: 200-264Vac)					
	DC Input Voltage	200-264Vdc					
	Input Frequency	47Hz-63Hz					
	Input Current	0.2A max.					
	PF	≥0.95@230Vac					
	THD	≤15%@230Vac					
luurit	Efficiency	≥90%@230Vac					
Input	Inrush Current	≤60A & 350uS@230Vac (remark: round to tens digit after the actual measured peak value (A) or half-peak value (T) reaches the maximum one of 1.2 times)					
	Load Quantity Carried by the Circuit Breaker	Circuit Brea	ker Model	B10	C10	B16	C16
		Quantit	y (pcs)	25	41	40	68
	Leakage Current	≤0.7mA		· · ·			
	Standby Power Consumption	1					
Protection Characteristics	Open Circuit Protection	<55V					
	Short Circuit Protection	Hiccup mode (auto-recovery)					
Environment Descriptions	Operating Temperature	-30℃~+45℃					
	Operating Humidity	20-90%RH (no condensation)					
	Storage	-50 $^\circ$ C ~+ 85 $^\circ$ C (six months under class I environment);					
	Temperature/Humidity						
		86kPa~106kPa					

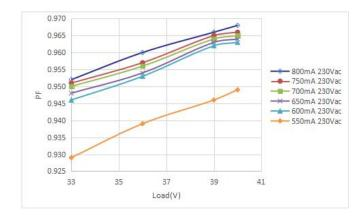


Safety & Electromagnetic Compatibility	Certifications	ENEC, CE, CB, RCM, CCC		
	Withstanding Voltage	I/P-O/P: 3.75kVac 5mA 60S		
	Insulation Resistance	I/P-O/P: >100MΩ@500Vdc		
	Safety Standards	ENEC: EN61347-1: 2015, EN 61347-2-13: 2014/A1: 2017,		
		EN 62384: 2016/A1: 2009		
		CE-LVD: EN 61347-2-13: 2014/A1: 2017, EN 61347-1: 2015,		
		EN 62493: 2015		
		CB: IEC 61347-1: 2015, IEC61347-2-3: 2014,		
		IEC 61347-2-13: 2014/AMD1: 2016		
		CCC: GB19510.1-2009, GB19510.14-2009		
	EMI	CE-EMC/RCM: EN55015, EN61000-3-2, EN61000-3-3		
		CCC: GB/T17743, GB17625.1, GB17625.2		
	EMS	CE-EMC/RCM: EN61000-4-2, 3, 4, 5 (lightning strike: 1kV), 6, 11		
		CCC: GB/T17626.2, 3, 4, 5 (lightning strike: 1kV), 6, 11		
	IP Rating	1		
Others	RoHS	RoHS 2.0 (EU) 2015/863		
	Warranty Condition	5 years (Tc ≤78°C)		
Remarks	 It is recommended that customer should install overvoltage and undervoltage protection devices and surge protection devices in the power supply circuits of the light fixtures to ensure safety before connecting to electricity. As an accessory, the LED driver is not the only factor determining the EMC performance of 			
	the LED light fixture. The structure and the wiring of the light fixture are also relevant. Thus			
	it's strongly recommended the LED light fixture manufacturer should re-confirm the EMC of			
	the whole LED light fixture.			
	The test conditions of the circuit breaker configuration quantity are the same as those of the inrush current test.			
	 4. Unless otherwise stated, the parameters above are test results under these conditions: ambient temperature 25°C, humidity 50%, input voltage 230Vac/50Hz and 100% load. 			

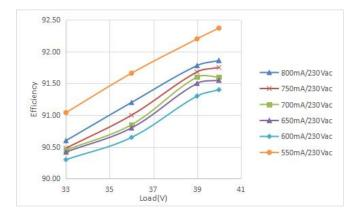


Characteristic Curves

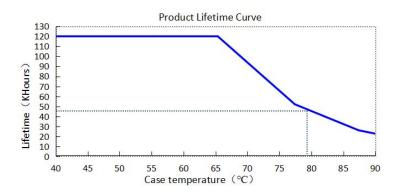
■ PF Curve



Efficiency Curve



Lifetime Curve





Definitions of Product Terminals

INPUT

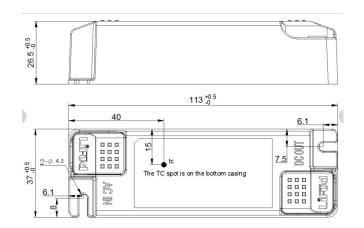
AC-L	Input terminal of AC live wire
AC-N	Input terminal of AC neutral wire

Label

OUTPUT				
LED+	Positive electrode output of the driver			
LED-	Negative electrode output of the driver			



Structure & Dimensions (unit: mm)



Packaging Specifications

Model	LF-GIF030YAIIxxxxH
Packaging Dimensions	385*285*210 mm (L*W*H)
Quantities	14 pcs/layer; 7 layers/ctn; 98 pcs/ctn
Weights	0.080 kg/pc; 8.10 kg/ctn

Transportation & Storage

- Transportation
 - Suitable transportation means: vehicles, boats and aircraft.
 - During transportation, there should be awnings for rain protection and sun protection. Civilized loading and unloading are required. There should be no severe vibration or impact.

Storage

• Storage in accordance with the provisions of Class I environment. For products which have been stored for more than six months, they mustn't be used until they pass the re-inspection.

Attention

- Please use this product according to its specifications otherwise there may be malfunction.
- Use light fixtures that have not been certified or are not compatible with the LED drivers may cause fire or other hazards.
- Man-made damage, any use beyond the specification and non-original-factory modification are not covered by warranty.

Remark: The final interpretation right of the contents of this data sheet belongs to Lifud Technology Co., Ltd.