

Product Description

LF-AAB008-0700-12 series is an 8W constant current LED driver with the function of Bluetooth dimming. The input voltage range is 198-264Vac. The output current can be adjusted via the DIP switch from 350mA to 700mA, in steps of 50mA.

Features

- Constant current output and the adjustable output current via the DIP switch, in steps of 50mA
- Suitable for Class II light fixtures
- Standby power consumption <0.5W
- Bluetooth dimming
- 5-year warranty (Please refer to the warranty condition.)

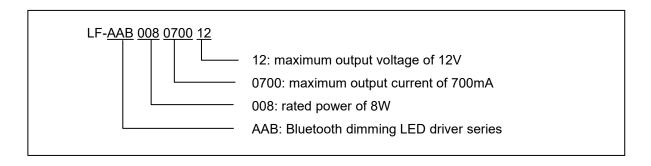
Applications

- Indoor office lighting
- Decorative lighting
- Commercial lighting
- Residential lighting





Naming





Electrical Characteristics

Model		LF-AAB008-0700-12							
Output	Output Voltage	2-12V							
	Output Current	350mA	400mA	450m	A 500mA	550mA	600mA	650mA	700mA
	Flicker Index	≤1% Conforms to the standard of flicker free (IEEE Std 1789-2015)							
	Current Tolerance	±5%							
	Dimming Depth	≤1%							
	Temperature Drift	±10%							
	Start-up Time	<1S @230Vac							
	Input Voltage	220-240Vac (voltage limit: 198-264Vac)							
	DC Input Voltage	180-280Vdc							
	Input Frequency	47Hz-63Hz							
	Input Current	0.1A Max							
	Power Factor	≥0.84	≥0.86	≥0.88	3 ≥0.88	≥0.89	≥0.9	≥0.9	≥0.91
	THD	≤15% @230Vac (DC 12V full load)							
Input	Efficiency	≥75.5%	≥76%	≥77%	% ≥77.5%	≥77.5%	≥78%	≥78%	≥78%
	Inrush Current	≤19A & 1.5uS @230Vac (Max)							
	Load Quantity	Circuit Breaker Model		odel	B10	C10	В	16	C16
	Carried by the Circuit Breaker	Quantity (pcs) 66 66 106 106					106		
	Leakage Current	≤0.7mA							
	Standby Power Consumption	≤0.5W (when the DIM OFF signal of APP is effective)							
Protection	Open Circuit	<35V							
Characteristics	Short Circuit	Hiccup mode (auto-recovery)							
Environment	Operating Temperature	-20℃~+45℃							
	Operating Humidity	20-90%RH (no condensation)							
Descriptions	Storage Temperature/	-30°C~+ 80°C (six months under class I environment);							
	Humidity Atmospheric Pressure	10-90%RH (no condensation) 86KPa~106KPa							



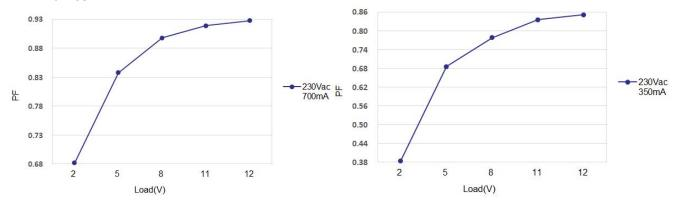
LF-AAB008-0700-12 Bluetooth Dimming Flicker-Free LED Driver Series

Safety and Electromagnetic Compatibility	Certifications	CE		
	Withstanding Voltage	I/P-O/P: 3.75KV 5mA 60S		
	Insulation Resistance	I/P-O/P: >100MΩ @500Vdc		
	Safety Standards	CE-LVD: EN 61347-2-13: 2014/A1: 2017, EN 61347-1: 2015, EN62493: 2015		
	EMI	CE-EMC/RCM: EN55015, EN61000-3-2, EN61000-3-3		
	EMS	CE-EMC/RCM: EN61000-4-2, 3, 4, 5 (lightning strike 1KV), 6, 11		
	IP Rating	IP20		
	RoHS	RoHS 2.0 (EU) 2015/863		
Others	Warranty Condition	5 yrs (Tc<72℃)		
	Noise Level	≤29dBA (It is tested in a quiet room and the noise collector should be tested 10CM from the LED driver)		
	1. It is recommended that customer should install overvoltage and undervoltage protection devices and surge protection devices in the power supply circuits of the light fixtures to ensure safety before connecting to electricity.			
	2. When the DIP switch is used to adjust the output current, please disconnect the AC input first to ensure that the LED driver is not energized.			
	3.The PC cover, casing, end caps and other parts of the LED driver inside the LED light fixture must conform to UL94-V0 flammability standard or above			
	4. As an accessory, the LED driver is not the only factor determining the EMC performance of the LED light fixture. The structure and the wiring of the light fixture are also relevant. Thus it's strongly recommended the LED light fixture manufacturer should re-confirm the EMC of the whole LED light fixture.			
	5. Unless otherwise stated, the parameters above are test results under the conditions of ambient temperature of 25°C , humidity of 50%, Bluetooth signal input, 100% load, maximum output current, and input voltage of 230Vac.			

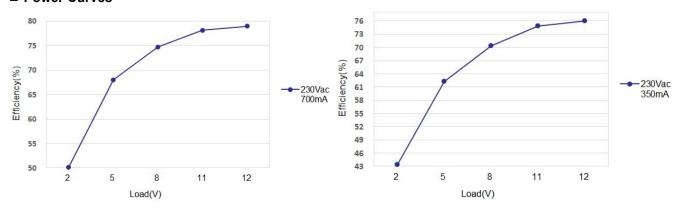


Characteristic Curves

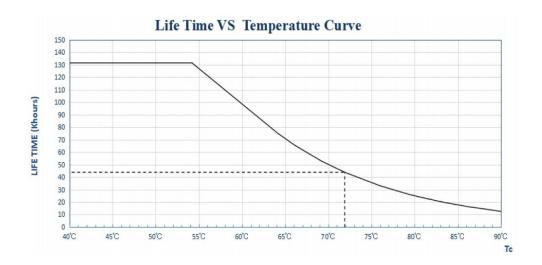
■ PF Curves



■ Power Curves



■ Lifetime Curve





Operations of Dimming

■ Terminals of the LED driver

INPUT	
AC-L	AC live wire input
AC-N	AC neutral wire input

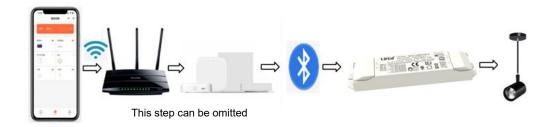
OUTPUT

LED+	Positive electrode output of driver	
LED-	Negative electrode output of driver	

■ Definitions of Terminals

Vo DC	I rated (CC)	1	2	3
	700mA	OFF	OFF	OFF
	650mA	OFF	OFF	ON
	600mA	OFF	ON	OFF
2-12V	550mA	OFF	ON	ON
Z-12V	500mA	ON	OFF	OFF
	450mA	ON	OFF	ON
	400mA	ON	ON	OFF
	350mA	ON	ON	ON

■ Bluetooth Dimming Operation System Diagram



■ Bluetooth Dimming Operation Instruction

- The standard of Bluetooth LE 5.0 protocol is used
- Network access and control effective distance: about 10m (measured in barrier-free condition).
- The number of gateway for matching the LED driver: A gateway can be matched with about 20 LED drivers (Measured by Tuya wireless gateway in barrier-free condition)
- Network access: turn on the Bluetooth of the mobile phone first, then turn on the pre-installed "Tuya Smart" APP, and then click "Add Device" to choose an appropriate device.
- When a device that has been connected to the network joins a new gateway, the network needs to be disconnected.
- Operations for Network connection and disconnection: If the AC input terminal of the LED driver is continuously on/off for 5 times (within 5S), and the luminaire turns on and off alternately for 3 times, it indicates that network connection or disconnection is successful. You can then search for devices again. (Note: tablets are not currently supported)

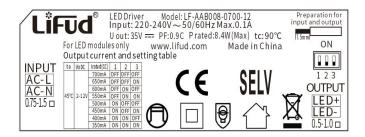




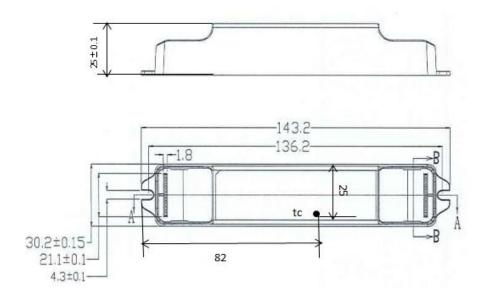
• Output current range of the LED driver:

Wireless Dimming Value	Output Current
0%	The LED light is off
1%-100% (Uo MAX)	Dimming Frequency: 3.2kHz; PWM varies from 1% to 100%; Output current range: 5.2mA-700mA (Take 700mA as an example)

Label



Dimensions (unit: mm)





Packaging Specifications

Model	LF-AAB008-0700-12
Packaging Box Size	385*285*210 mm (L*W*H)
Quantities	12 pcs/layer; 7 layers/ctn; 84 pcs/ctn
Weights	0.0635kg/pc; 5.85±5% kg/ctn

Transportation & Storage

■ Transportation

- Suitable transportation means: vehicles, boats and aircraft.
- During transportation, there should be awnings for rain protection and sun protection. Civilized loading and unloading are required. There should be no severe vibration or impact.

■ Storage

• Storage in accordance with the provisions of the Class I environment. For products which have been stored for more than six months, they mustn't be used until they pass the re-inspection.

Attention

- Please use this product according to its specifications otherwise there may be malfunction.
- Use light fixtures that have not been certified or are not compatible with the LED drivers may cause fire or other hazards.
- Man-made damage, any use beyond the specification and non-original-factory modification are not covered by warranty.

Remark: The final interpretation right of the contents of this data sheet belongs to Lifud Technology Co., Ltd.

